W6ARA

PAARA NEWSLETTER VOLUME 74, NUMBER 1, January 2023

K6OTA

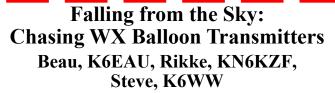
K6YQT

PAARAgraphs

The Official Newsletter of the

Palo Alto Amateur Radio Association, Inc.

The Friendliest Club Around
Celebrating 86 years as an active amateur radio club—Since 1937
http://www.paara.org/



Beau, Rikke, and Steve will share their experiences and antics of chasing WX balloons. There are thousands of balloons launched twice a day, at the same time, from sites all over the world, carrying radiosondes to capture and transmit weather data to ground stations. During their roughly two-hour flight, their diameter grows to over 25' and they rise to above 100,000 feet when they burst and drop back to earth. Since the radiosonde transmits a tone on UHF, just under the ham band, for about 8 hours, chasing and recovering the payload has become the ultimate t-hunt.

Amateur Operators KN6KZF & K6EAU (a.k.a. Rikke & Beau) enjoy cruising the air waves as a conveniently socially distanced hobby. They have enjoyed reaching out from lighthouses, mountain tops, national parks and even via the International Space Station. Combining the fun of geocaching, balloons and radios has led to a great way to spend time together and get outdoors both launching and recovering various devices. Most recently that involved running Ground Control for Parachute Mobile Mission 42 while 3 skydivers made successive jumps to make both VHF and HF radio contacts while descending from over 10,000 feet under chute.

Steve Wilson, K6WW, is a native Californian who has lived in the SF Bay Area for the last 33 years. Steve's godfather, Alan Young (SK K6KLL), a for-

(Speaker — Continued on page 4)

This meeting will be a Hybrid Meeting Zoom and In Person

Time: January 6, 2023 07:00 PM Pacific Time Please check https://www.paara.org for Zoom Details

Upcoming Events

Jan 6*** Feb 3 Mar 3	PAARA General Meeting, 7:00 PM *** Zoom & IRL Meeting
Jan 18 Feb 15 Mar 15	Board Meeting, 7:00 PM. Everyone welcome! Zoom Meeting, eMail President for details!

President's Corner

January 2023

Happy New Year! I hope everyone had a wonderful holiday season! Hard to get a grip on it being 2023 already! In case you missed it, we had 34 people at the December Dream to Reality meeting! That's the largest inperson turnout of the year. I hope we can



have that many and more at all our in-person meetings in 2023. I wish to congratulate Uncle Frank, AF6XX, for taking home the Dream to Relality grand prize of the Elecraft KX3 Radio! He was smiling ear to ear when leaving for home. By now, I hope he's spent plenty of time working on and getting to know his new radio.

Have you started the New Year off right with an Amateur Radio-related resolution? Was your resolution a new radio or antenna? Mine is to upgrade my IC-7100 to a more capable radio, more discriminating front end, at some point this year. Maybe you'll commit to upgrading your license in 2023? How about making it a point to make at

(President — Continued on page 4)

Trip report: Roadside ham radio operations and Railfanning at the Tehachapi Loop Connie. KN2EFI

Back in October I was in Tehachapi on personal business. I took time out one afternoon to visit the Tehachapi Loop in order to do some casual railfanning plus roadside ham radio in order to try out my portable setup.

The Loop is a helical track structure enabling heavy freight trains (Union Pacific) scale the steep mountain pass between Bakersfield in the central valley and Mohave in the east. (https://en.wikipedia.org/wiki/Tehachapi Loop) The freights are fun to watch on the Loop as they circle around and over themselves. There is a spiffy new viewing platform on the side of the road above it, with some space for

The location is lovely as well, on a mountainside with a view up and down the pass. Several red-tailed hawks accented the whole experience as they rode the thermals and soared around hunting just above the viewing platform.

parking on the other side.

its own stubby little screw-in tripod legs. I also had my Uniden 436HP handheld scanner with all of Radioreference programmed in (https:// www.radioreference.com is a rich reference even for hams), scanning just the railroad relat-

ed frequencies. Railroad operations voice channels are in a band around 159-161 MHz. Intra-train automation is around 452.9 457.9 and MHz. PTC--GPS based traffic management--is around 220 & 221.

While waiting for train action on the Loop, I my hatch. popped connected my rig, set up my antenna and operated with watts on 20m for a Fig. 2 — Roadside ops little while out of the back of my car on the



Setup

side of the road across from the platform.



Fig. 1 — View from platform of scenery and train crossing itself

The ham equipment I had with me were a Xiegu G90 HF portable radio and no-name 6Ah LifePo battery, Wolf River Coils "take-it-along" vertical antenna -- an end-loaded vertical with

My intention was to time how long it would take to set everything up and get on the air without rushing, and indeed to see whether I could ac-

(Tehachapi — Continued on page 3)


(Tehachapi — Continued from page 2)

tually make contacts. This was a successful proof of concept in that it took me about 10 min from popping the hatch on my car to starting to The antenna is very simple and operate. takes only about 5 min to set up including assembly and throwing radials out on the ground. Tuning is done by hand-moving a simple clip up and down the coil. I had previously roughly tuned it for several bands and marked the locations on the coil with a Sharpie. Even though the little Xiegu G90 radio has an internal antenna "tuner," its builtin SWR scanner indicated a good match so I didn't need any additional tuning.

I made a quick couple of 20m QSOs including one with a POTA station in Colorado. At that point though the first train horn sounded in the distance while my scanner simultaneously started to bloop that it was hearing a "head of train" device within range. (You generally don't have to wait more than 20 min.) With the scanner I listened in on Union Pacific rail operations staff chatter and occasional bleeps and bloops from the trains themselves and local track sensors while several freight trains came through. (Picture 4 and Picture 5)

Spectators appreciated being able to hear the railroad ops radio chatter while watching the trains circle back on themselves. At one point the current group were starting to head back to their cars when we heard operations staff on the radio indicate that a southbound train was being held for a northbound train to come through. So most everyone stayed to watch a few more trains running the Loop in opposite directions in succession. Afterwards I hung out and chatted with a few people about their travels and my radios.

(Tehachapi — Continued on page 4)



(Tehachapi — Continued from page 3)

All told I had a very enjoyable and successful "mission." If you are ever travelling near Tehachapi it is definitely worth checking out the Loop. A few conclusions I have drawn from this trip are that I do like the vertical for my typical kind of portable roadside ops. I am also very happy with my Xiegu G90 as my first HF rig. Finally, radios and antennas never fail to facilitate conversation even with laypeople.

PS: get lunch at the Keene Cafe -- it's open again and the food is really good diner food. I definitely recommend their apple pie.

73, Connie KN2EFI

(Speaker — Continued from page 1)

mer broadcast engineer, got him into the hobby in 2001 when Steve got his Technician license. He upgraded to General in 2010 and Extra in 2016. He's a former ARES Emergency Coordinator for Fremont and former President (2014-2016) and current Vice President (2023) of the South Bay Amateur Radio Association (SBARA). He's also a member of the Parachute Mobile support team.

A Cheap Tablet with a Big Benefit Rob Fenn, KC6TYD

I recently watched a YouTube review of a tablet and was very impressed so I bought one. After using it for a few weeks, I think you might find this tablet to be useful as well. The tablet is an Evolve III, Maestro and has an 11.6" screen. It comes with Microsoft 10 Pro installed. It runs on a Quad Core Celeron N3450, 4GB RAM, and 64BG hard drive. 2 standard USB ports, 1 HDMI port, a mini-SD card slot and earphone jake. So, you might be asking what's so great about these specs. Well, nothing; it's the price. It's currently selling for \$95 on Amazon. At one point Micro Center, located in the LA area, was

selling it for \$60. What a deal! But here is why I think hams will love this tablet: it runs on 12 volts! That right, 12 volts. Now you can be in the field and not have to worry about



having 110 volts or a generator nearby. Simply grab your favorite battery, solar setup, radios, and head to the park.

. (President — Continued from page 1)

least one new contact every month? Or, attend a Hamvention like Quartzfest or the DX Convention? Whatever it is, I hope you'll share your resolution along with whatever Amateur Radio Christmas present you received with us during the January meeting.

Speaking of the January meeting, we need to give a big shout-out to Connie, KN2EFI, who will be our zoom technician in January as Ben isn't able to attend the meeting. Everyone attending the January meeting via zoom should be thankful she volunteered to operate the equipment in Ben's absence.

I want to thank last year's board for all their service and dedication to PAARA. I also thank them for continuing their support of PAARA by running again for continued service in 2023! If it wasn't for their support of the club, we wouldn't have the dynamic and active club we all enjoy. Please take a moment and thank them for all their hard work. I hope everyone will consider volunteering to assist in one of the PAARA activities that we do during 2023. Without volunteers, we can't have the fun activities PAARA is known for. I also want to thank Clark, KK6ISP, for running another great election.

On a sad note, Doug Teter, KG6LWE, a long-time PAARA member, lost his beloved wife of 39 years, Maureen, after a courageous battle with cancer. She passed away at home with Doug at her side on the 10th. She's finally at peace. Good thoughts are with you Doug and your sons: lan and Angus.

If you've been following my column, you'll know! that I'll be at Quartzfest in January again this year along with a few other PAARA members. I hope you'll consider joining us for a week-long fun time in the AZ desert. I don't think I mentioned that there aren't any costs for camping on: the BLM land nor admission costs for Quartzfest. I If you can't make it to Quartzfest, hopefully, you'll consider the DX Convention on April 21~23 in: Visalia. It would be wonderful to have a large! PAARA presence there. Registration and inforfound mation can be at https:// www.dxconvention.com/.

I look forward to seeing a room full of smiling faces at the January 6th meeting.

173, Jim K6SV

Get on the air to keep the airwaves alive!

A clear look for a 9:1 UnUn case Rob Fenn, KC6TYD

I was surfing YouTube and came by a video by Mike Hannah, W9XAX, about a 9:1 UnUn, (Unbalanced to Unbalanced) matching transformer he made and then enclosed it in epoxy resin. I thought that was a cool twist for a case so I gave it a go. There's not a whole lot of parts needed. 2 bolts, washers, and wing nuts; a chassis mount SO-239, a toroid, and 3 equal lengths of wire. course, I can't forget the main ingredient, deep casting resin.

Using a very popular 9:1 UnUn diagram, by John, MOUKD, I wound up the T-130-2 toroid, attached the wires to the bolts and SO-239.



I'll be using a randum wire as my anntena, which will Fig. 1 — 9:1 UnUn attach to one of the bolts

and a counterpoise that will attach to the other bolt.

To give the effect that the UnUn will be floating in the middle of the case, poured a small amount of resin into a silicon mold and allowed that to dry. Once dried, I scuffed up the surface, which allows the second pour to adhere better, and placed the Un-Un in the center of the Fig. 2 — In Mold mold. Due to the stiffness of the wires it was tricky bending them in such a way to keep the bolts perfectly vertical.



For the second pour I filled up the mold just to the level of the SO-239flange and let the resin dry. The particular brand



Fig. 3 — Dry

of resin I was using takes 2 days to completely cure

After I removed the UnUn from the mold I discovered that the surface tension of the! resin wicked up along the inner walls of the! mold creating a cupping effect. I didn't like! the way this looked so I sanded the edges! down a bit and scuffed up the surface. This! time I didn't need the mold and simply drizzled resin over the surface of the UnUn just! short of the point it would drip over the side.! Time to let it dry again.

For this project I wanted to add an eye bolt so I could hang the UnUn. I drilled a hole in



Fig. 4 -Eye Bolt

the top surface of the UnUn and then screwed in a wood insert nut. I applied some resin to Fig. 5 - Final Rethe nut before screwing



it in hoping that it would add more strength when it dried.

Ok, time to take it for a test drive. Using a Bongo Tie I hung the UnUn form a mast, about 7 feet above the ground right outside the window, and then made a slopper configuration with the wire by throwing the other end over a tree branch. I discovered that the left bolt was just close enough to the SO-239 that if I screwed on the coax PL-259 first the wing nut could not make a full revolution. No problem, I'll just hook up the long wire first.

I'm happy to report that my new UnUn; worked just find and made crystal clear contacts. I'll be sure to bring it to next meeting so you can check it out.

PAARA



1st Prize Nano VNA-H4 with touch screen

2nd Prize Nitecore NB 10000 GEN 2 Pow-

er Bank

3rd Prize EDCFANS Utility Knife

4th Prize ARRL General Class Li-

cense Manual

5th Prize RoadPro RPSP-15 5 Watt

Speaker







December Raffle Winners

Left to Right

	Leit to Right
5 th	Karen, KK6NGA — Power Pole Connectors
3 rd	Raul, K6RDL — Gerber 17-tools in one
	Eric Swartz, WA6HHQ, Elecraft
1 st	Frank, AF6XX — Elecraft KX3
4 th	Clark, Ai6ISP — Crimp Tool
2 nd	Keith, K1OKS — Heil Heritage Mic

Palo Alto Amateur Radio Association, Inc. PO Box 911 Menlo Park, CA 94026 Officers PresidentJim Thielemann, κ6sν 408-839-6815 thielem@pacbell.net Vice PresidentRob Fenn, кс6тур 650-888-9060 kc6tvd@gmail.com Secretary.....Ric Hulett, N6AJS 408-332-4593 energyconserved@sbcglobal.net Treasurer.....Bob Korte, kd6kyt 650-522-0110 bob@rgktechsales.com **Directors** Director ('21-'22) Joel Wilhite. KD6W 408-839-5948 kd6w@arrl.net Director ('22-'23) Walt Gyger, κ6wgy 408-921-5901 walt@tradewindsaviation.com Director ('22)...... Doug Teter, KG6LWE 650-743-7892 dteter@wcwi.com Director ('22)...... Darryl Presley, кı6LDм 650 255-2454 ki6ldm@arrl.net **Appointed Positions** Membership......Vic Black, AB6so 650-366 0636 ab6so@smrn.com Database Ric Hulett, N6AJS 408-332-4593 energyconserved@sbcglobal.net Chaplain Rick Melrose к6RDM 408-341-9070 K6RDM@yahoo.com Public AffairsPosition Vacant Station Trustee w6otx, w6ara....Gerry Tucker, n6nv Station Trustee K6YQT. Doug Teter, KG6LWE 650-743-7892 Station Trustee K60TA... Ron Chester, W6AZ Property Manager Gerry Tucker, N6NV Badge Coordinator Doug Teter, KG6LWE 650-743-7892 dteter@wcwi.com Historian Position Position Vacant Raffle Coordinators Rob Fenn, KC6TYD, rtyd@aol.com Shrikumar, KA6Q shri.paara@enablery.org Field Day Coordinator ... Doug Teter, KG6LWE 650-743-7892 ASVARO Rep...... Clark Martin, KK6ISP kk6isp@sonic.net Webmaster.....Shrikumar, KA6Q webaron@gmail.com Technical Coordinator ... Christopher, AI6KG 408-348-0304 ch@murgatroid.com QSL Manager......Marty Wayne, w6NEV Speaker Coordinator.....Rob Fenn, kc6tyd 408-234-8023 650-888-9060 PAARAgraphs Staff **Editorial Board** Bob Van Tuyl κ6κwy Kristen McIntvre ĸ6wx Ron Chester w6AZ Vic Black AB6so Joel Wilhite, KD6W Jim Thielemann κ6sv Editor.....Bob Van Tuyl, κ6κwy 408 799-6463 rrvt@swde.com Back Up EditorJim Thielemann, κ6sv 408-839-6815 thielem@pacbell.net Advertising......Walt Gyger, κ6wgy 408-921-5901 walt@tradewindsaviation.com Member ProfilesPosition Vacant Technical Tips Vic Black, AB6so 650-366 0636 ab6so@smrn.com Photographer......Position Vacant

VE Exams

Redwood City Main Library, Community Conference Room, 4th Saturday 10:30 am each month and De Anza Park, Sunnyvale, 2nd Saturday 10:30 am each month except November and December. See website for details and exceptions: http://amateur-radio.org or Contact Al, WB6IMX@att.net

Electronics Flea Market

Sponsorship by A.S.V.A.R.O. — Association of Silicon Valley Amateur Radio Organ-

Second Saturday of month, March-September, 6am-12 noon Contact: http

PAARA — Palo Alto Amateur Radio Association

Meets 1st Friday 7:00pm each month at Room H-6, Cubberley Community Center; Net 145.230 - PL 100Hz Mondays at 8:30. See our website at http://www.paara.org for more information or contact: Joel Wilhite KD6W, KD6W@ARRL.NET, 650-325-8239

FARS — Foothills Amateur Radio Society

Meets 4th Friday each month at 7:30pm Contact: http://www.fars.k6ya.or

NCDXC — Northern California DX Club

Meets 3rd Thursday 7:30pm each month, Repeater for member info 147.360, Thursday 8:00PM Contact: http://ncdxc.org or Mike Gavin W6WZ, (650) 851 8699

50 MHz & Up Group

Meets 1st Thursday each month at 7pm in the Summit Room at the Sunnyvale Sports Basement, 1177 Kern Ave, Sunnyvale Contact: http://50MhzandUp.org

San Mateo Radio Club W6UQ.ORG

Meets, 3rd Friday, January through November Tuesdays & Thursdays, [Directed] Net, 7pm, N6ZX 145.370Hz -600KHz PL107.2Hz

Contact: http://W6UQ.org/calendar

SPECS

Southern Peninsula Emergency Communication System

Meets each Monday 8:00pm on Net 145.27, 440.80 MHz Contact: http://specsnet.org or Tom Cascone, KF6LWZ, 650-688-0441

SCARES

South County Amateur Radio Emergency Service

Meets 3rd Thursday 7:30pm each month, Belmont EOC, Belmont City Hall, One Twin Pines Lane, Belmont CA 94002. Net is on 146.445 [PL 114.8] & 444.50 (PL-100) 7:30 Monday evenings. Contact: President Gary D. Aden, K6GDA 650-743-1265 (D), 650-595-5590 (N)

Web: http://k6mpn.org E-mail: pres@k6mpn.org

SCCARA

Santa Clara County Amateur Radio Association

Operates W6UU & W6UU/R, repeater 146.985-pl Nets: 2m, 7:30pm Mon; 70cm, 10M (28.385) 8PM Thur. Meets 2nd Mon each month @ 7:30 PM. ARRL/VEC license testing contact 408-507-4698

SVECS — Silicon Valley Emergency Communications

Operates AA6BT repeater (146.115 MHz+) contact: http://www.svecs.net or Lou Stierer WA6QYS 408 241 7999

TEARS — The Elmer Amateur Radio Society

Dedicated to operational training, knowledge building & FCC exam testing. KV6R repeater under construction.

Most members are Extra Class or VE's. See QRZ dot com/kv6r for class info

WVARA — West Valley Amateur Radio Association

W6PIY six-meter repeater on 52.58mHz. Normally, six-meters is linked with 147 and 223, while 441 and 1286 repeaters are linked.

American Red Cross, Santa Clara Valley Chapter

Contact: http://santaclaravalley.redcross.org or Scott Hensley KB6UOO, (408) 967

(Please send changes to PAARAgraphs editor)



PAARA Weekly Radio Net

Info and Swap Session every Monday evening at 8:30pm on the N6NFI 145.230 MHz repeater

Week Control Operator

1st Doug - KG6LWE 2nd Doug - KG6LWE 3rd Ric - N6AJS 4th Rob - KC6TYD 5th Rob - KC6TYD

If you're interested in trying out at Net Control, Contact Doug, KG6LWE. It's good practice, and lots o' fun! Give it a try.



THE SKY IS NO LIMIT!

SCHEDULE YOUR
INTRODUCTORY
FLIGHT LESSON TODAY





Maya and Walter Gyger

1-408-729-5100

Your One Stop Shop For Aviation Services

aviation

- > Flight Training
- ➤ Aircraft Rental
- ➤ Pilot Supplies
- ➤ Maintenance
- > Aircraft Sales

Address

Contact

2505 Cunningham Ave, San Jose, CA 95148

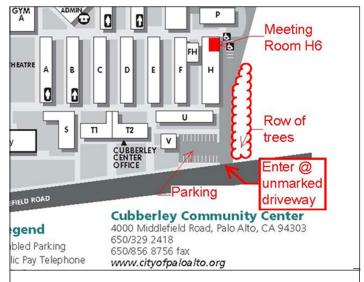
Information

www.tradewindsaviation.com

mail@tradewindsaviation.com

Opening hours

Monday-Friday: 8 AM - 7 PM; Saturday-Sunday: 8 AM - 6 PM



Meeting Location — Middlefield Road between San Antonio and Charleston in Palo Alto. 4000 Middlefield Road

Tribulations about moving? We Have Seen It All And I Can Help You

Experienced in Residential and Commercial Property, Full time REALTOR since 1975

Call me at Terrace Associates, Inc.

MOBILE 650-274-8155, OFFICE 650-369-7331

KARL DRESDEN, R.E.# DRE 00525686

KJ6GUK General License, PAARA member

777 Woodside Rd., Suite B, Redwood City, CA 94061

Email: KARLDRESDEN@juno.com

Palo Alto Amateur Radio Association P.O. Box 911, Menlo Park California 94026-0911

Club meetings are on the first Friday of each month, 7:00pm at the Room H-6, Cubberley Community Center.

Radio NET & Swap Session every Monday evening, at 8:30pm, on the 145.230 –600 MHz repeater, PL 100Hz.

Membership in PAARA is \$25.00 per calendar year, which includes one subscription to PAARAgraphs \$6 for each additional family member (no newsletter).

Make payment to the

Palo Alto Amateur Radio Association, P.O. Box 911, Menlo Park, CA 94026-0911

Permission is granted to reprint from this publication with appropriate source credit.

ARV'S, WA6UUT (SK) WEDNESDAY **HAM RADIO** LUNCHEON Our 15th year! - Since May 2, 2007 – **BLACK BEAR DINER**

Sunnyvale, California 415 East El Camino Real (Just "North" of South Fair Oaks Avenue on El Camino Real) 11:30 AM ~ 3:00 PM

Website:www.blackbeardiner.com

Many food choices available from the breakfast, lunch or dinner menus. Ample parking is available. Walk in & "bear" left for our location in the restaurant!

NOT A CLUB, CLOSED GROUP OR CLIQUE; AMA-TEUR RADIO OPERATORS AND FRIENDLY PEOPLE ARE **ENCOURAGED TO ATTEND!** Call in on the N6NFI Repeater, 145.230 MHz, PL® 100Hz Submit items to **PAARA***graphs*

by the 3rd Wed to: rrvt@swde.com Text: .doc, .rtf, or .txt Photos: ipg, png or tiff

Subscription Problems? **Contact Database** Manager: Ric Hulett, N6AJS 408-332-4593 energyconserved@ sbcglobal.net



Have vou discovered us?

Silicon Valley's favorite brick'n'mortar for components and supplies for prototyping

(408) 727-3693

Anchor Electronics 2040 Walsh Ave, Santa Clara Download our Price List PDF www.anchor-electonics.com



PowerFlare® safety lights: Ultra-rugged 360 degree LED beacon for your emergency kit, car, home ... www.powerflare.com

PAARA W6OTX DMR Repeater **Frequencies**

144 – 144.9625 up 2.5 MHz

DMR—NOR CAL Brandmeister Network

440 - 444.475 up 5 MHz

DMR

900 - 927.225 down 25 Mhz

PL: 100Hz

On Line



The highest quality coax sealing tape on the market!

ENTER YOUR SPECIAL COUPON CODE TO GET THE PAARA DISCOUNT

Order online at www.rescuetape.com - (702) 953-0968

PAARA Badges

Badges can be ordered through

our website https://www.paara.org/

pages/members-current.html

Scroll to the bottom of the page and fill out the info. All badges will be mailed.

The cost for a badge is \$25.00.

PAARAgraphs Ad Rates

PAARA graphs accepts paid advertisements from non-members. (short personal ads remain free for members in good standing). All ad rates listed are per issue.

1. Not-for-profit ads by association members for ham-related items and wants. No cost for business card—size ads (additional space at \$2.50 per business card size per issue).

2. For Profit organizations and/or individuals: \$5-business card size, \$14.00-quarter page, \$25-half page, \$50 full page or back cover per issue.

These fees may be reduced or waived in exchange for a valuable consideration that is given to the Association or its general membership. Such consideration must be in addition to any existing trrangements with the association. The PAARAgraphs editors reserve the right to reject any ad deemed to be not in the best interest of the Association.

All fees payable in advance by the year with "scanner-ready" copy or text-only ads. Give payment and copy to Walt Gyger, K6WGY.

PAARAgraphs — January 2023

Accept no substitutes. Produced and printed in California USA

2525 STAMP

Palo Alto Amateur Radio Association, Inc. PAARAgraphs Newsletter P.O. Box 911 Menlo Park, California 94026

FIRST CLASS MAIL

Address Service Requested



SAN DIEGO, CA (877) 520-9623 SACRAMENTO, CA (877) 892-1745

DENVER, CO (800) 444-9476 PORTLAND, OR (800) 765-4267

PHOENIX, AZ (800) 559-7388

MILWAUKEE, WI (800) 558-0411 NEW CASTLE, DE (800) 644-4476

WINTER SPRINGS, FL (800) 327-1917

SALEM, NH (800) 444-0047 WOODBRIDGE, VA (800) 444-4799

WWW.HAMRADIO.CON

RETAIL LOCATIONS - Store hours 10:00AM - 5:30PM - Closed Sunday

FTDX101D | HF + 6M Transcei

◆Narrow Band SDR & Direct Sampling SDR ◆ Crystal Roofing Fitness Phenomenal Multi-Signal Receiving Characteristics ◆ Uniteriors Phenomenal Multi-Signal Receiving Characteristics ◆ Uniteriors → National Multi-Signal Receiving Characteristics ◆ Uniteriors → National Multi-Signal Receiving Characteristics → National Receiving Characteris

Real-time Spectrum Scope with Automatic Scope Control • Multi-color waterfall display • State of the art 32-bit Digital Multi-color waterfall display • State of the art 32-bit Digital Signal Processing System • 34/bz Roofing Filter for enhanced performance • 3.5 Inch Full Color ITF USS Capable • Internal Automatic Antenna Tuner • High Accuracy TCXO

FT-2980R | Heavy-Duty 80W 2M FM Transceiver

Quick Home Channel Access

Compact Commercial Grade Rugged Design •
Large Front Speaker Delivers 1W of Powerful
Clear Audio • 5 Watts of Reliable RF Power With-

FT-65R | 144/430 MHz Trans

Micro SD Card Slot

FT-991A | HF/VHF/UHF All ModeTransceiver

Narrow Bard and Direct Sampling SDR • Down Conversion, What Ir Roofing Filters Produce Excellent Shape Factor • 5' Full-Color Touch Panel wXB Spectrum Stream • High Speed Auto Antenna Tuner • Microphone Amplifier w/3-Stage Parametric

FTDX10 | HF/50MHz 100 W SDR Transceiver

Equalizer • Remote Operation w/optional LAN Unit (SCU-LAN10)

50W Reliable Output Power • Real Dual Band Operation (V+V, U+U, V+U, U+V) • 2-inch High-Res Full Color TFT Display • Band Scope • Built-in Bluetooth • WIRES-X Portable Digital Node/Fixed

FTM-300DR | C4FM/FM 144/430MHz Dual Band

Node with HRI-200

Indicator) & MPVD (Multi-Purpose VFO Outer Dial) • PC Remote Control Software to Expand the Operating Range • Includes External Power With Matching Front Speaker Hybrid SDR Configuration • Unparalleled 70 dB Max. Attenuation
 VC-Tune • New Generation Scope Display 3DSS • ABI (Active Band FTDX101MP | 200W HF/50MHz Transceiver

Rugged Construction in an Iltra Compact Body * Stable 100 Watt Output with Efficient Dual Internal Fans * 92-Bit F DSP Provides Effective and Optimized GNM Rejection * Large Dot Matrix LDD Display with Quick Spectrum Scope • USB Port Allows Connec-

MicroSD slot • 500 memory per band

Color display-green, blue, orange, purple, gray • GPS/APRS
 Packet 1200/9600 bd ready • Spectrum scope • Bluetooth •

FTM-400XD

2M/440 Mobile

FT-70DR C4FM/FM 144/430MHz Xcvr

tion to a PC with a Single Cable • CAT Control, PTT/RTTY Control

System Fusion Compatible • Large Front Speaker delives 700 mW of Loud Audio Output Automatic Mode Select detects CAFM or Fin Analog and Switches Accordingly • Huge 1,105 Channel Memory Capacity • External DC Jack for

DC Supply and Battery Charging

FT-5DR C4FM/FM 144/430 MHz Dual Bano

High-Res Full-Color Touch Screen TFT LCD
 Display • Easy Hands-Free Operation wBallt-In
 Bluetooth® Unit • Built-In High Precision GPS
 Antenna • 1200/9600bps APRS Data Communications • Supports Simultaneous C4FM Digital •

FT-891 | HF+50 MHz All Mode Mobile Transceiver

Family owned and operated since 1971

WWW.HAMRADIO.COM

Massive heatsink guarantees 80 watts of solid RF power •
Loud 3 watts of audio output for noisy environments • Large 6
digit backlit LC0 display for excellent visibility • 200 memory
channels for serious users

FT-818ND | HF/6M/2M/440 All Mode Portable Xcvr

Ultra-Compact/Portable • Multi-Color Easy to See LCD • 208
 Memory Clarmels/10 Memory Groups • Built-in Electronic Keyer
 Internal Batter / Operation Capability • Two Antenna Connectors
 Built-in High Stability Oscillator ±0.5 ppm

 MAIL – All store locations FAX – All store locations

The radio

YAESU



All New User Operating Interface-E20-III (Easy to Operate-III)
 Robust Spatker Delivers SW of Clear, Crisp Receive Audio Delachable Front Panel Can Be Mounted in Multiple Positions Supports Optional Bluebooth* Wireless Operation Using the SSM-BT10 or a Commercially Available Bluebooth* Headset